

Learner Guide

Cambridge O Level Pakistan Studies 2059

Paper 1

For examination from 2019



In order to help us develop the highest quality resources, we are undertaking a continuous programme of review; not only to measure the success of our resources but also to highlight areas for improvement and to identify new development needs.

We invite you to complete our survey by visiting the website below. Your comments on the quality and relevance of our resources are very important to us.

www.surveymonkey.co.uk/r/GL6ZNJB

[®]IGCSE is a registered trademark

Copyright © UCLES 2017

Cambridge Assessment International Education is part of the Cambridge Assessment Group. Cambridge Assessment is the brand name of the University of Cambridge Local Examinations Syndicate (UCLES), which itself is a department of the University of Cambridge.

UCLES retains the copyright on all its publications. Registered Centres are permitted to copy material from this booklet for their own internal use. However, we cannot give permission to Centres to photocopy any material that is acknowledged to a third party, even for internal use within a Centre.

Contents

About this guide	4
Section 1: Getting started – what you need to know about	5
Section 2: How you will be assessed	7
Section 3: What skills will be assessed	12
Section 4: Example candidate response	14
Section 5: Revision	28
Revision checklists	33

About this guide

This guide introduces you to your Cambridge O Level Pakistan Studies (2059) course and how you will be assessed. You should use this guide alongside the support of your teacher. We suggest you print off this document or if you prefer to work electronically, save it as a pdf document so that you can keep a record of your progress.

By the end of this guide, you should:

- \checkmark have an overview of the course and what you will learn about
- \checkmark understand the structure of the assessment that you will be taking
- \checkmark be able to plan your revision

Section 1: Syllabus content

Find out what topics you will be learning about. Your teacher can give you more detail.

Section 2: How you will be assessed

Find out:

- how many examinations you will take
- how long each examination lasts
- · what different question types the examination will contain
- how to tackle each examination.

Section 3: What skills will be assessed

Find out what areas of knowledge, understanding and skills you will need to demonstrate throughout the course and in your examinations.

Section 4: Example candidate response

Take a look at a learner's response taken from a real examination. Find out:

- how to interpret the question
- how to avoid common mistakes
- how to improve your exam technique.

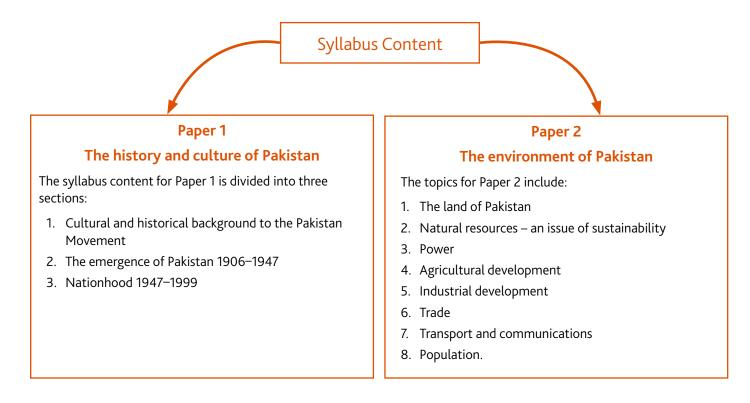
Section 5: Revision

Discover:

- ways to help you plan your revision
- example revision planners
- some basic revision skills
- some 'top revision tips'
- revision checklist for each topic.

Section 1: Syllabus content - what you need to know about

The Cambridge O Level Pakistan Studies syllabus is made up of **two compulsory components**, Paper 1 and Paper 2. Paper 1 focuses on the history and culture of Pakistan, and Paper 2 focuses on the environment of Pakistan. You can see the content of each paper below.



In Paper 1 the three sections are inter-related. Different parts of individual exam questions may require knowledge of more than one item within a section, and the demonstration of understanding and analysis of these relationships. Each section includes key questions, focus points and specified content which is listed below.

For Paper 2 it is important to note that for each topic listed above, the importance to the people, country and development of Pakistan of the following themes should be considered, where relevant:

- The problems and opportunities for Pakistan as a developing country
- Effects on the environment and the importance of conserving the environment
- The promotion and importance of sustainable development
- The importance of feasibility studies

Paper 1 Key Questions

Cultural and historic background to the Pakistan Movement

Key Questions:

- How successful were the religious thinkers in spreading Islam in the subcontinent during the 18th and 19th centuries?
- 2. What were the causes and consequences of the decline of the Mughal Empire?
- 3. What were the causes and consequences of the War of Independence 1857–58?
- How important was the work of Sir Syed Ahmed Khan to the development of the Pakistan Movement during the 19th century?
- 5. To what extent have Urdu and regional languages contributed to the cultural development of Pakistan since 1947?

The Emergence of Pakistan 1946–47

Key Questions:

- How far did the Pakistan Movement develop during the early 20th century?
- 7. How successful was the Khilafat Movement in advancing the Pakistan Movement?
- 8. How successful was the Pakistan Movement in the years 1927–1939?
- How successful were attempts to find solutions to the problems facing the sub-continent in the years 1940 – 1947?
- 10. How important were the contributions of Jinnah, Allama Iqbal and Rahmat Ali to the success of the Pakistan Movement to 1947?

Nationhood

Key Questions:

- How successful was the establishment of an independent nation between 1947 and 1948?
- 12. How far did Pakistan achieve stability following the death of Jinnah?
- 13. Why did East Pakistan seek and then form the independent state of Bangladesh?
- 14. How successful was Pakistan in the twenty years following the "Decade of Progress"?
- 15. How effective were Pakistan's governments in the final decade of the 20th century?
- 16. How important has Pakistan's role been in world affairs since 1947?

Section 2: How you will be assessed

You will be assessed using two components:

- Paper 1 The history and culture of Pakistan (Written paper)
- Paper 2 The environment of Pakistan (Written paper)

In this booklet we are looking at Paper 1. For more information about Paper 2 have a look at the Paper 2 Learner Guide.

Paper 1 at a glance

The table summarises the key information about Paper 1. You can find details and advice on how to approach Paper 1 on the following pages.


Component	How long and how many marks	Skills assessed	Details	Percentage of the qualification
Paper 1 The history and culture of Pakistan	1 hour and 30 minutes 75 marks	Knowledge, understanding and analytical and evaluative ability	 Answer three questions: one compulsory, source-based question from Section A two questions from a choice of four in Section B 	50%

About Paper 1

It is important that you understand the different types of question in each paper and how you should approach them.

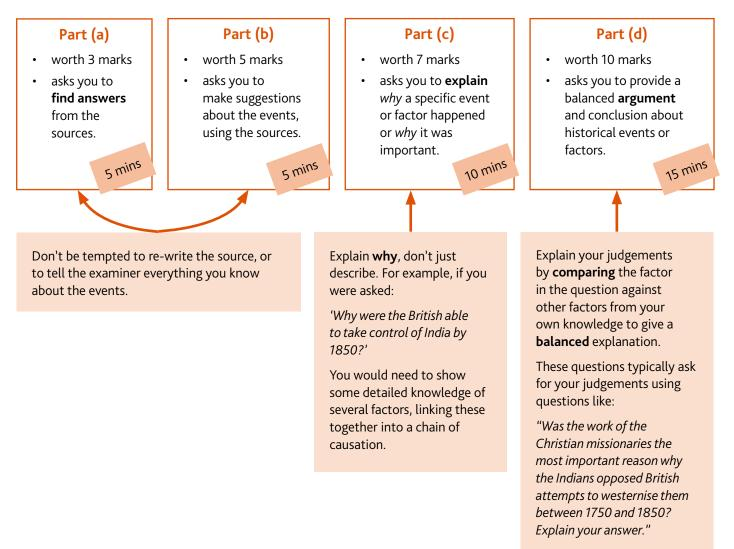
Paper 1 The history and culture of Pakistan (Written paper)

Paper 1 tests your knowledge and understanding. You need to answer **three** questions:



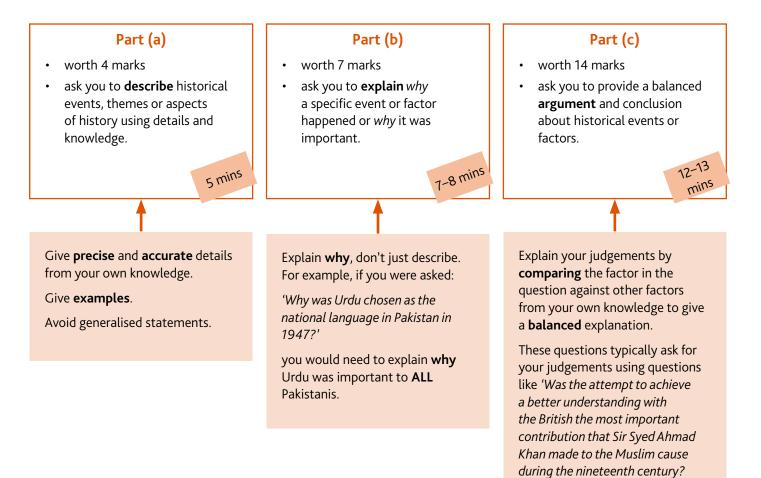
Question types and advice - Paper 1 Section A

The questions in Paper 1 Section A are split into four parts: (a), (b) (c) and (d). You must answer all parts of the question in Section A.



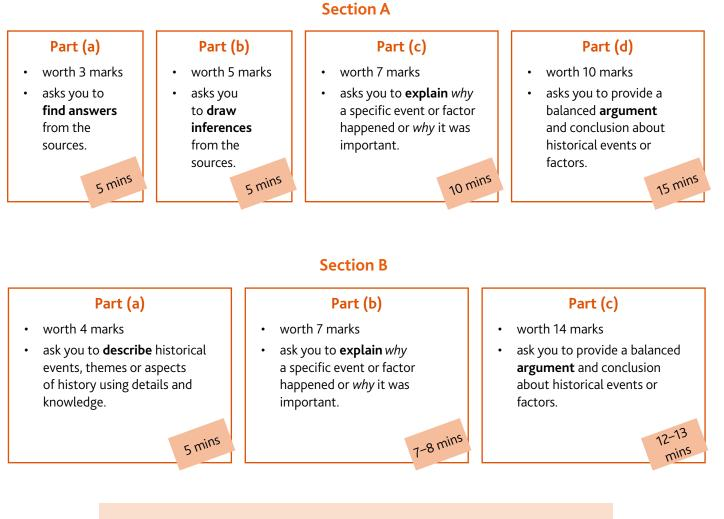
Question types and advice - Paper 1 Section B

All the questions in Paper 1 Section B are in the form of structured essays and are split into three parts: (a), (b) and (c). You need to choose 2 questions to answer and should spend a total of 25 minutes on each question in this section. A suggested breakdown of how long to spend on each part of the questions is included below.



Explain your answer."

Summary



You have to answer three questions in 1 hour and 30 minutes.

Try to keep to these timings:

- about 35 minutes for Section A
- about 50 minutes for Section B (25 minutes for each question)

This will leave you 5 minutes for re-reading and checking your work.

Remember:

- You must answer **all four parts** of Question 1 in Section A.
- You must answer **all three parts** of the two Section B questions you choose.
- Each question relates to a Key Question from the syllabus. Make sure you pick the questions that you can answer most easily.
- Make sure you include **your own** knowledge, facts, dates and relevant examples in **all** of your answers.
- You could answer the questions in the order you are most confident, but be careful of the number of marks each question is worth. Try to base your choice of questions on how well you can answer the **high mark** parts (i.e., (b) and (c)) rather than low mark parts.
- If you finish early, re-read and check your answers, adding more relevant facts and ideas if you can remember them.

Section 3: What skills will be assessed

The areas of knowledge, understanding and skills that you will be assessed on are called **assessment objectives** (AOs). For Paper 1 AO1, AO2 and AO4 are assessed. For Paper 2 AO1, AO3 and AO4 are assessed.

AO1	AO2	AO4
Recall, select, use and communicate knowledge and understanding.	Demonstrate an understanding of the past through explanation, interpretation, analysis and evaluation	Apply skills and interpret a variety of environmental and historical resources/sources

The following tables explain what each assessment objective means and what percentage of the whole qualification is assessed using that objective. Your teacher will be able to give you more information about how each of the assessment objectives are tested in each component.

Assessment Objective	What this means	Where
AO1: An ability to recall, select, organise and deploy knowledge of the syllabus content.	 Recall, select, use and communicate knowledge and understanding. You need to show that you can use historical facts to support your answers. You can do this by including the relevant: key dates key events key historical characters and groups key historical concepts and ideas important statistical data and examples. 	Paper 1 (47 marks) Percentage of Cambridge O Level: 64%
 AO2: An ability to construct historical explanations using an understanding of: cause and consequence, change and continuity, similarity and difference the motives, emotions, intentions and beliefs of people in the past. 	 Demonstrating an understanding of the past through explanation, interpretation, analysis and evaluation. You need to show that you <i>understand</i> the causes, reasons or factors that you examine in your answers by making <i>supported</i> conclusions and judgements, prioritising factors and assessing their relative importance and significance. Make sure you address the following in your answers: causes and consequences (the reasons why events happened and their impact) change and continuity (how they changed or how they stayed the same) similarities and differences motives and purpose importance and significance successes and failures effectiveness 	Paper 1 (20 marks) Percentage of Cambridge O Level: 26%

Assessment Objective	What this means	Where
AO4: An ability to understand, interpret, evaluate and use a range of sources as evidence, in their historical context.	 Apply skills and interpret a variety of environmental and historical resources/sources You need to show that you can interpret a source. This means demonstrating that you understand the meaning of the source. You also need to show that you can evaluate a source. This means, for example, determining how useful it is, how reliable it is, what its limitations are, what type of source it is, the significance of the creator and so on. You will need to demonstrate that you can: make inferences – indicate what the content and details of the source suggest interpret the message of posters and cartoon sources – indicate what you think the creator of the source intended to try to tell or show the audience evaluate the usefulness and reliability of source evidence, for example by assessing the value of the content of the source content assessing the language and tone of the source by examining the provenance. explain the purpose of the source – evaluate why a source was made or published by the creator compare similarities and differences between sources to identify different interpretations of the past. 	Paper 1 (8 marks) Percentage of Cambridge O Level: 10%

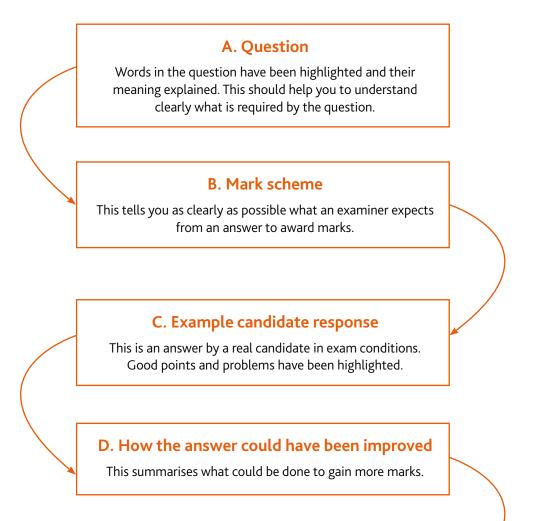
Section 4: Example candidate responses

This section takes you through an example question and learner response from a Cambridge O Level Pakistan Studies (2059) past paper.

It will help you to see how to identify words within questions and to understand what is required in your response. Understanding the questions will help you learn what you need to do with your knowledge, for example, you might need to describe something, explain something, argue a point of view, apply the knowledge in a different way, or list what you know.

All information and advice in this section is specific to the example question and response being demonstrated. It should give you an idea of how your responses might be viewed by an examiner but it is not a list of what to do in all questions. In your own examination, you will need to pay careful attention to what each question is asking you to do.

This section is structured as follows:



E. Common mistakes

This will help you to avoid common mistakes made by candidates. So often candidates lose marks in their exams because they misread or misinterpret the questions.

A. Question

The question used in this example has been taken from Paper 1, Section A, Question 1(b)

1(b) What does Source B tell us about the British East India Company in 1825?

(6)

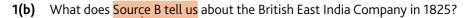
SOURCE B

The British East India Company



A painting of a British official of the British East India Company riding in an Indian procession in 1825.

Now let's look more closely at the question.



(5)

Source B... the question requires you to draw an inference from Source B only. ...tell us... this means that the examiner will be expecting you to draw some conclusions from the source. What can you reasonably work out about the British East India Company in 1825 from looking at the source? These conclusions should be supported with reasons. One well supported inference is enough.

B. Mark scheme

The mark scheme shows some **examples** of the ways that the examiner would expect to see a candidate attempt to answer the question. If a candidate makes a suggestion or has an idea (draws an inference) that is not included in the mark scheme but which is reasonable and relevant, the examiner will award marks for it. The mark scheme does not include all possible answers.

Look at the mark scheme for Question 1 (b) below.

Level 1	The candidate identifies surface features from the source	(1)
	"A British officer is riding a horse. He is surrounded by Indians."	
Level 2	Unsupported inferences	(2–3)
	"The British officer looks important. The British look powerful."	
Level 3	Inference(s) supported by detail from the source and/or contextual knowledge	(4–5)
	"The painter has made the British officer the largest figure to show the British were very important in India in 1825. In the same way, the Indians are shown as small to reflect their lower status at this time." (4)	
	"Local rulers are on horseback behind the British official. They are shown as smaller to reflect their lower status." (4)	
	"The British officer looks elegant in his uniform, indicating superiority and power. This suggests the British East India Company was very powerful in 1825."(4)	
	"The East India Company is shown as being a wealthy organisation as seen in the uniforms and the decorations on the horses. The company were able to achieve this wealth through trading and through taking over lands, either by conquering them, or by making agreements with the local rulers. This is shown by the weapons displayed and the wealthy appearance of the Indians that the British were able to exploit." (5)	

The examiner uses a mark scheme, a set of level criteria, and the assessment objectives to mark candidates' answers.

The **level criteria** indicate what the candidate needs to do in order to demonstrate the assessment objectives at that level. The assessment objectives are the areas of knowledge, understanding and skills. You should be aware that AO4 is assessed in Section A, Question 1 (a) and (b).

Level criteria for AO4 Apply skills and interpret a variety of environmental and historical resources/sources:

The examiner uses the descriptions for the level criteria to determine what Level to award a candidate's response. Here, you are shown the descriptions for Levels 1, 2 and 3.

Level	Level description	What this means
Level 1	Identify surface features from the source.	'Surface features' are details that can be seen in the source. In this question, surface features might be the people, the uniforms, the animals or the weapons.
Level 2	The candidate draws unsupported inferences from the source	'Unsupported inferences' are valid conclusions and thoughts, but are made as statements without any support from either the source or the candidate's own contextual knowledge.
Level 3	The candidate draws inferences and supports these with reference to the source and/or the candidate's own contextual knowledge .	 'Draws inferences and supports these' refers to valid conclusions and thoughts that are backed up by support from either the source or the candidate's own knowledge. 'Contextual knowledge' for Question 1(b) refers to examples, statistics and detailed evidence such as how the East India Company achieved its position of superiority by 1825. Use of this detail helps demonstrate an in-depth knowledge of the topic.

A **strong** answer for Question 1 (b) should include:

- At least one valid inference that is supported by reference to the source and/or the candidate's own contextual knowledge
- A clear, coherent structure

Now let's look at the example candidate response to part question 5(d) and the examiner's comments on this response.

Example candidate response Question 1(b)

The real candidate answers are presented on the left-hand side. The response has been typed and white spaces introduced between sections to make it easier to read. The examiner comments are included inside the orange boxes.

The examiner marks the answer as a whole, taking into consideration the overall Level. However, for the purpose of this example, the examiner has made specific comments about paragraphs to help you see what standard they each demonstrate.

1(b) What does Source B tell us about the British East India Company in 1825? [5]

Candidate A

"This photograph is about the British East India Company. It shows a British army officer riding on a horse. Many of the Indians are protecting the leader. They are riding horses, following the leader. There are many slaves standing in the background. They are giving respect."

Candidate A simply presents information which can be seen in the source. This will be rewarded at Level 1, 1 mark.

The idea that the Indians are giving respect is an inference but it is NOT about the British East India Company and so cannot be credited.

Level 1, 1 mark

Candidate B

"The British East India Company (EIC) was a private trading company. It was set up by Elizabeth I in 1600 and had the monopoly on trade in Africa. The EIC wanted to break into the East Indian spice trade but the Dutch would not share this and so they looked to India as an alternative. The EIC had bases in Calcutta, Bombay and Madras."

Candidate C

"Source B shows a picture of a British army officer riding a horse through a crowd of people. The people are all well dressed. The British officer looks very powerful and important. This tells me that the British East India Company was very powerful by 1825."

Candidate D

"According to Source B the East India Company has established itself in India and the Mughal Emperors are riding on horses after them, which shows that the Mughal power has declined. The EIC has gained superiority over the Indians as they ride with pride among the Indian Citizens as shown by their beautiful uniforms."

Candidate E

"Source B shows an image of a British official riding a horse. The British official dominates the picture and the Indian people are shown as small and insignificant. This could suggest the British East India Company was very powerful by 1825 and dominated the Indians, considering themselves to be superior to them." Candidate B presents a brief history of the British East India Company which is factually correct but irrelevant to this question. The candidate does not draw any inferences and so the answer is placed in Level 1.

Level 1, 1 mark

Candidate C starts by giving some details that can be seen in the source, but then makes an inference that is valid. The idea that the British East India Company was powerful by 1825 is credit-worthy. Because it is not supported either by reference to the source, or with some historical, contextual knowledge, it is placed in Level 2. The ideas of power, importance and the use of a date would earn this candidate 3 marks.

Level 2, 3 marks

Candidate D draws an inference about the East India Company being established in India but this is not supported. The idea that Mughal power has declined is NOT about the East India Company and so is not rewarded.

However, the idea of the EIC having some superiority, and that this is demonstrated by their uniforms is valid and places the candidate in Level 3.

A little more clarity of focus would earn this candidate the full 5 marks.

Level 3, 4 marks

Candidate E draws an inference about the East India Company being powerful and dominant by 1825. This is supported by reference to the size of the British and Indian figures in the source and is put into an historical context using the date.

Level 3, 5 marks

How the answer could have been improved

Candidates A and B need to pay attention to the question set. Both candidates present valid and accurate information either about the source (Candidate A) or about the British East India Company (Candidate B). Both candidates should draw a valid inference from Source B to move up into Level 2.

Candidate C draws an inference but does not support it and so peaks at Level 2, 3 marks.

Candidate D presents a supported inference but the thinking is not always clear and so is awarded 4 marks. Candidate E, on the other hand, is precise and accurate: an inference is made and then clearly supported using material that can be seen in Source B. The link is explicit and the answer is reinforced with a date. This answer was awarded 5 marks.

In summary, the answer from Candidate D needed more direct comparisons, some deeper examination of some key aspects and more supporting examples and facts.

Common mistakes

The two most common errors when answering this question are for the candidate to either re-write the source, or to write all they know about the British East India Company.

In summary, a common mistake was to NOT draw and support a valid inference.

General advice

In order to do your best when answering a 1(b) question, make sure you:

- actually address the question being asked; stay focussed. Notice that Candidate E achieves the full 5 marks in a relatively brief but highly relevant answer.
- think carefully about how to relate your inferences to what can be seen in the source.
- when using contextual knowledge, ensure that you use the correct facts in your answer, not just all the facts you can think of.
- relate any facts, definitions or knowledge you've given to the question being asked, i.e. consider the context of the information you are giving.
- are clear and direct in any judgement, statements or conclusions you are making; the examiner cannot make assumptions about what you mean you need to make it very clear.

A. Question

The question used in this example has been taken from Paper 1, Section B, Question 1(c)

5(c) How successful were Zulfiqar Ali Bhutto's domestic policies between 1971 and 1977? Explain your answer.

Now let's look more closely at the question.

How successful were Zulfiqar Ali Bhutto's domestic policies between 1971 and 1977? Explain your answer.

How successful... this means that you need to assess the success of Zulfiqar Ali Bhutto's domestic policies by identifying examples of domestic policies and explaining their success and nonsuccess. **Explain...** this means that the examiner will be expecting you to use your own knowledge to give detailed reasons for the relative successes of the domestic policies (successful and not successful).

Mark scheme

The mark scheme lists some **examples** of the knowledge that the examiner would expect to see in the response as evidence (details such as dates, names, statistics, etc.). If a candidate includes points not in the mark scheme but which are accurate and relevant, the examiner will award marks for these points. The mark scheme does **not** include all possible answers. Notice that in this mark scheme economic and agricultural reforms are not mentioned.

Look at the mark scheme for the question below:

The candidate needs to assess the success of Zulfiqar Ali Bhutto's domestic policies between 1971 and 1977, supporting their argument with reference to specific events, such as:

Successes:

- A new constitution drawn up in 1973; it established a Senate which offered the opportunity for professionals, academics and other specialists to work together. It also safeguarded the interests of minority provinces which now had equal in the Senate. An attempt to return to Parliamentary democracy; it is the basis of Pakistan government to the end of 20th century.
- Attempts to improve infant mortality and age expectancy rates (Rural Health Centres and Basic Health Units).
- Pharmaceutical companies banned from charging for particular medical brand names; medicines became cheaper.
- Free primary education; new schools built; private sector schools nationalised. All in an attempt to raise academic standards and literacy rates.

Non-successes:

- New Constitution flawed; political power lay with party leadership and Bhutto in particular.
- Many international drug companies closed down operations in Pakistan as Bhutto's ban made it unprofitable for them.
- Education reforms were slow to take effect; existing schools became overcrowded; new teachers could not be recruited quickly. These reforms were very expensive. Many families resented educational reforms as it meant a loss of earnings for them.

(14)

Level 2 Answers (3-6 marks)

In a Level 2 answer, candidates identify, rather than explain the successes or non-successes listed above. Answers will be vague, lacking historical detail.

Level 3 Answers (7-10 marks)

In a Level 3 answer, candidates will identify and explain some, all or more of the successes **OR** non-successes listed above. There will be supporting detail, with explanations containing accurate knowledge.

Level 4 Answers (9-13 marks)

In a Level 4 answer, candidates will identify and explain some, all or more of **BOTH** the successes **AND** non-successes listed above. There will be supporting detail, with explanations containing accurate knowledge.

At Levels 3 and 4, it is not a matter of itemising successes and non-successes. Instead it is the quality of thinking and the depth of detail that are important. **TWO** well explained successes and **TWO** well explained non-successes will be sufficient for Level 4.

Level 5 Answers (14 marks)

In a Level 5 answer candidates will present a **STRONG** Level 4 answer, scoring 12 or 13 marks, and will then go on to draw a conclusion based on an evaluation of the successes and non-successes in a 'How far', 'To what extent' manner.

The examiner uses a mark scheme, a set of level criteria (see next page) and the assessment objectives to mark the answer.

The level criteria list what the candidate needs to do in order to demonstrate the assessment objectives at that level. These criteria make reference to knowledge and examples, which are those listed in the mark scheme. The assessment objectives are the areas of knowledge, understanding and skills you saw in Section 3: What skills will be assessed. Remember that only AO1 and AO2 are assessed in Section B, part c) questions.

Level criteria for AO1 (historical knowledge) and AO2 (historical explanation)

The examiner uses the descriptions for the level criteria to determine what Level to award a candidate's response. Here, you are shown the descriptions for Levels 2, 3 and 4.

Level 2	Level 3	Level 4	
Demonstrate some contextual knowledge but it is limited.	Demonstrate and select some relevant contextual knowledge and use it appropriately to support parts of their answers.	Deploy mostly relevant and accurate contextual knowledge to support parts of their answers.	'Contextual knowledge' for Que refers to examples, statistics and evidence such as the number of p attending school and the official
Select and organise some relevant information. This is only used correctly on a few occasions.	Select and organise mostly relevant information, much of it used appropriately with a structured approach, either in order of occurrence or according to different themes.	Select a range of relevant information which is generally well-organised and used appropriately.	Use of this detail helps demonstra depth knowledge of the topic.
Identify and describe key features, reasons, results and changes of the societies, events, people and situations relevant to the question, but little awareness of the broad context . There is some structure in the descriptions.	Demonstrate some understanding of the key features, reasons, results and changes of the societies, events, people and situations relevant to the question with some awareness of the broad context .	Demonstrate a reasonable understanding of the significance of the key features, reasons, results and changes of societies, events, people and situations relevant to the question with awareness of the broad context . They have some understanding of interrelationships of the issues in the question.	'Broad context' for Question c) linking the material to the bigger example, stating that educationa time, that schools cannot be buil and that teachers need time to be for their methods to have a susta demonstrates wider knowledge c
Attempt conclusions but these are stated, undeveloped and unsupported.	Support is provided for their conclusions but they are not always well-proven.	Can produce developed , reasoned and supported conclusions.	'Developed' for Question c) me including key evidence to add det
Present work that lacks precision and succinctness.	Write with some precision and succinctness.	Write with precision and succinctness, showing structure, balance and focus.	your explanations in order to sup judgements you make about imp
Present a recognisable essay structure, but the question is only partially addressed.	Produce structured descriptions and explanations.		helps to demonstrate a clear unde 'Well-proven' for Question c) m your explanation has to be detailed

Question c) nd detailed people al literacy rate. trate an in-

c) means er picture. For nal reform takes uilt overnight be trained, and stained impact of the topic.

neans letail to upport any nportance. This nderstanding.

means that ailed enough to get the point across, or to support the argument being made well. Your comments should be detailed and not brief.

A **strong** answer for Question c) should include:

- clear structure and argument
- · description of what the domestic policies achieved and what they did not achieve
- explanation of the importance/significance of the domestic reforms supported by evidence such as **relevant**:
 - key dates
 - key names
 - key characters and groups
 - key ideas and concepts
 - data and statistics
- balanced argument examples of successes and non-successes, as well as other aspects of the reforms that were also
 important
- the consequences of the successes and non-successes of the domestic reforms
- the motives, purposes and effectiveness of the domestic reforms
- valid conclusions and supported judgements about the successes and non-successes of the domestic reforms.

Now lets look at the example candidate response to Paper 1 Question 1(c).

Example candidate response Question 5(c)

The real candidate answer is presented on the left-hand side. The response has been typed and white spaces introduced between sections to make it easier to read. The examiner comments are included inside the orange boxes.

The examiner marks the answer as a whole, taking into consideration the overall Level. However, for the purpose of this example, the examiner has made specific comments about paragraphs to help you see what standard they each demonstrate. The candidate was graded as **Level 3** overall for their answer.

5(c) How successful were Zulfiqar Ali Bhutto's domestic policies between 1971 and 1977? Explain your answer.

[14]

In my opinion Zulfiqat Ali Bhuutto's domestic policies between 1971 and 1977 were very successful.

Bhutto made medicines to be sold under their medical names instead of their brand names. Foreign medical companies went into loss and therefore stopped investing in Pakistan and the foreign investment was reduced. Secondly many companies began producing substandard medicines which had negative effects on the health of the people. However, this reform made medicines affordable to poor Pakistanis.

Bhutto also set up Rural Health Centres in villages and Basic Health Units in cities to improve the death and infant mortality rate. These facilities offered free services and as a result the rates of infant mortality and death rate stabilised. However many Pakistanis refused to use these facilities and went to traditional herbal doctors. Thus it was a failure. The question is directly addressed and the candidate gives a very early indication of their judgement. Although the paragraph is undeveloped and lacks explanation and factual support at this stage, this is acceptable, as it does signal to the examiner the direction the candidate is going to take in their answer.

In this, and the following paragraph, the candidate is attempting to show the advantages and disadvantages of some of Bhutto's health reforms. The decision to ban brand names from medicines can be seen as both beneficial and a bad idea but this is dealt with in a rather unbalanced way. The candidate presents a clear argument for the banning of brand names on medicines as a bad idea, contradicting their introductory statement. The benefits of the decision are merely identified. Therefore this paragraph places in Level 3 for its thin explanation of some non-successes of Bhutto's domestic reforms.

Here the candidate makes a heavy and rather clumsy judgement, again contradicting the introductory statements and the comments made in the first two sentences of the paragraph. This is a rather weak contribution to the essay. Some statistics for the RHCs and BHUs would have been useful, as would a consideration of the shortage of trained doctors and nurses required. Bhutto introduced a type of Parliament in which there was an upper house (a Senate) and a lower house (a National Assembly). The National Assembly had representatives from the provinces as per the population, whereas the Senate had equal numbers of representatives and this reform satisfied all political sides and provinces.

At this point the candidate talks about political reforms. The two Houses are introduced but there is no consideration of their significance, particularly concerning the National Assembly and the political parties such as the PPP, the NAP or the JUI. Some discussion of their alliances and the results of such party politics would have taken the response into Level 3.

Bhutto introduced the constitution of 1973 which declared Pakistan an Islamic country and the leader of the country must be Muslim. This was appreciated by the majority.

Bhutto also nationalised industries. As a result government had more money to spend on social sectors such as health and education. Inflation decreased from 25% to 6%. The population of Pakistan was greatly pleased. Here the candidate identifies the introduction of the new constitution in 1973 but doesn't explain its importance. Level 2 skills are demonstrated here.

The use of the inflation statistic is helpful, although the rest of the paragraph is lacking supporting detail. Which industries were nationalised? How many were nationalised and why were they taken under government control? The judgement about the success of these industrial reforms is limited and the candidate would do well to consider some of the difficulties that the nationalisation policy either created or faced. The lack of development leaves the paragraph in Level 2. Learner Guide

Bhutto also introduced land reforms in which land consolidation was applicable on over 250 acres of irrigated land and 500 of non-irrigated land. This led to efficient utilisation of land and more output.

Thus one can see that Bhutto's domestic policies were very successful as they brought economic prosperity as well as advantages like free health to the population.

Mark awarded = 7 out of 14 Level 3

Examiner comments

Here the candidate identifies the introduction of the new constitution in 1973 but doesn't explain its importance. There is no mention of democracy or the guarantee of human rights for example. Level 2 skills are demonstrated here.

Examiner comments

The conclusion is brief and acts as a summary rather than providing a final analysis. There is not enough explanation and evidence, either here or in the preceding paragraphs, to make a supported judgement about the relative success of Bhutto's domestic policies.

While this last paragraph is consistent with the candidate's opening statement, it is not supported by the strongest evidence presented, which comes in the second paragraph.

How the answer could have been improved

This is a solid Level 3 response that shows identifications and some partial explanations that address the question.

The response could be improved to achieve Level 4 by using more supporting detail to bolster the claims made for the success of Bhutto's domestic reforms.

By claiming that Bhutto's domestic reforms were successful, the candidate ought to have provided some knowledge to exemplify the idea. As it is, the response reads as rather vague and lacking in both precision and clarity. The use of the inflation statistics in the sixth paragraph, for example, is promising but is left as an undeveloped statement.

There are indications that the candidate sees both success and non-success in Bhutto's domestic reforms but the extent of success, a 'How far' judgement, is not attempted.

In summary, this answer needed more direct comparisons, some deeper examination of some key aspects and more supporting examples and facts.

Common mistakes

The most common error for this question was the mistake made by this candidate. More detail, more supporting evidence for both success and non-success needed to be presented in a structured, coherent manner. Candidates would be well advised to present two or three detailed paragraphs on successes, followed by two or three paragraphs on non-successes and then a final paragraph containing their supported, justified 'How far' conclusion.

Such an approach would show the clarity, coherence and balance that examiners are looking for.

In summary, a common mistake was incorrect factual knowledge used as evidence.

General advice

In order to do your best when answering a question, make sure you:

- actually address the question being asked; stay focussed
- think carefully about how to define a given term or event, ensuring that you use the correct facts in your description, not just all the facts you can think of
- relate any facts, definitions or knowledge you've given to the question being asked, i.e. consider the context of the information you are giving
- are clear and direct in any judgement, statements or conclusions you are making; the examiner cannot make assumptions about what you mean you need to make it very clear
- · support any judgements, statements or conclusions with accurate and relevant evidence, examples and statistics
- write a conclusion that is analytical and developed in terms of explanation and evidence when making your final judgement.

Section 5: Revision

For general advice and support with revision, see the following resources on our website

http://www.cambridgeinternational.org/cambridge-for/parents-and-students/in-class/study-resources/

- Video: Introduction to Learner Guides
- Video: Learner Revision Guide
- Learner Revision Guide

It is important that you plan your revision in plenty of time for the examinations and that you develop a revision technique that works for you.

Top tips for revision

1. Living timelines

Living timelines are not just normal timelines. They allow you to analyse information, study causes and consequences and get your brain working beyond just putting dates in order.

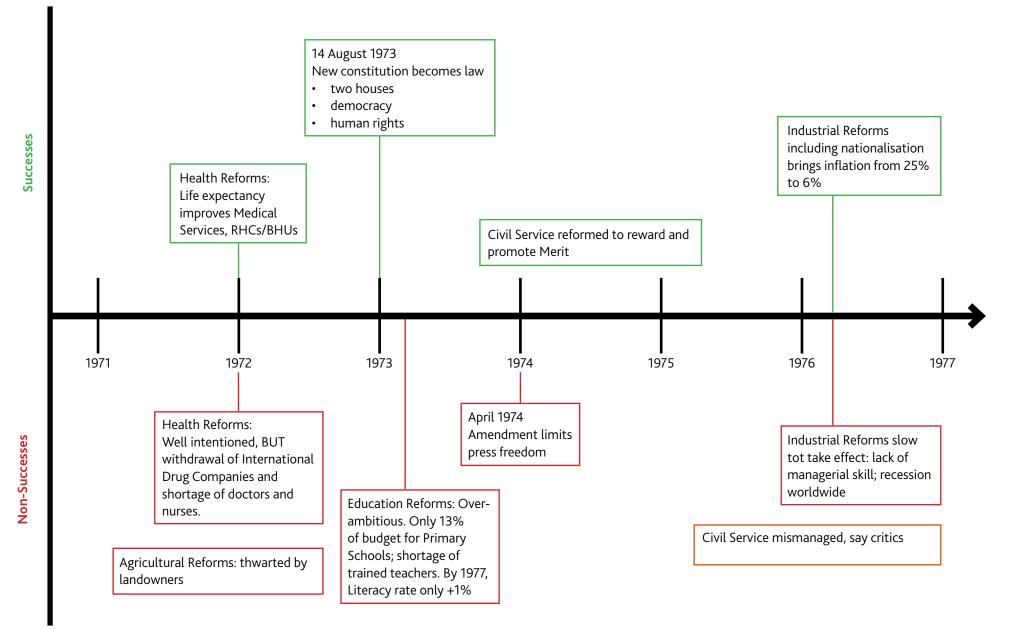
The basics of a living timeline are as follows:

- a) Use a horizontal line for the dates, just like a normal timeline.
- b) Use a vertical line to label the successes, non-successes, importance, significance, impact, continuity and change over a set period of time.

The example on page 29 measures the success and non-successes in Zulfikar Ali Bhutto's domestic policies between 1971 and 1977.

Learner Guide

Living timeline of the successes and non-successes of Zulfikar Ali Bhutto's Domestic Policies, 1971–1977



2. Teach the topic

This is a very simple but effective technique that focusses on knowledge recall. It tests the brain and rehearses the information you need to know for a certain topic and so will help your revision.

- a) Create some topic cards with key bullet points of information on. Leave space for ticks.
- b) Give these to your parents, family or friends, for example.
- c) Give yourself 10 minutes maximum to teach your audience the main points of the topic. You could use a miniwhiteboard or flipchart to help.
- d) Your audience tick off all the points you mention in your presentation and give you a final score.

The brain loves competition, so if you do not score full marks, you can try again the next day, or compete against friends. This system of repeat and rehearsal is very effective, especially with more complex topics, and doesn't take much preparation.

3. Question and answer (Q & A) cards

This is very similar to 'Teach the topic' but less formal and less public for those who dislike performing in front of others. It tests knowledge recall and rehearses the information you need to know for a certain topic.

- a) Pick a topic and create two sets of cards: question cards and answer cards. You might find it helpful to make the question cards a different size or use different coloured card for answers.
- b) Make sure you have the topic, or something appropriate depending on what you are focussing on, as a heading on each card. The questions should test your knowledge and understanding of key areas of the course.
- c) A friend or family member uses the cards to test you in short 5 or 10 minute periods at any time during the day.
- d) You could also do this alone by reading the questions to yourself, giving the answer and then checking the correct answer card.
- e) This game can be adapted by using the cards to find matching pairs: turn all cards face down across the space in front of you. Turn over two cards, leaving them where they are. If they match (one is a question card and the other is the corresponding answer card) pick up the pair and put them to one side. If they don't match, try to remember where they are and what is on each card, then turn them back over. Turn over two other cards. Continue until you have matched all pairs.

4. Question paper and mark schemes

Looking at past question papers and the mark scheme helps you to familiarise yourself with what to expect and what the standard is.

- a) Ask your teacher for past paper questions with mark schemes for the course ask your teacher for help to make sure you are answering the correct questions and to simplify the mark scheme.
- b) Look at the revision checklist and identify which topic a given question relates to you might need to ask your teacher to help you do this.
- c) Once you have finishing revising a topic or unit, time yourself answering some appropriate exam questions. Check the mark schemes to see how well you would have scored, or give the answers to your teacher to check.
- d) Add details or notes to the mark scheme where you missed out on marks in your original answers using a different coloured pen. Use these notes when you revise and try the question again later.

You can find past exam papers and mark schemes on the Cambridge website:

http://www.cambridgeinternational.org/programmes-and-qualifications/cambridge-o-level-pakistan-studies-2059/past-papers/

Other useful revision advice for Cambridge O Level Pakistan Studies

Because there is a choice of questions on Paper 1 and Paper 2, not every Key Question will be examined. Nevertheless, you should make your revision wide enough so that you don't have gaps in your notes, just in case those topics come up.

You can plan to revise in a number of different ways, such as:

- Revise by topic revise the Key Questions thoroughly
- Revise by exam paper revise the topics as they are tested in the examination Papers 1 and 2
- Mixed approach revise the Key Questions AND practise relevant exam paper questions as you go along.

There is no correct way of revising so you need to choose the system that works for you.

Mixed approach revision timetable

The example below shows a simple table that applies the **mixed approach** to revision timetabling .

The example shows only a small part of the content.

- **Column 1** contains the topic heading, sub-headings and detailed content.
- **Column 2** lists the planned amount of time to spend revising based on the difficulty and amount of information to be learned.
- Column 3 includes a reference to past paper questions that test the topic
- Column 4 'RAG' stands for 'Red', 'Amber' and 'Green'. Fill in this column according to your confidence in the topic. R = Red (I do not understand or I am not confident); A=Amber (I partially understand and have some confidence); G=Green (I fully understand and am completely confident).

Column 6 – write notes to yourself on what to focus on, or activities to help you revise or practise the topics and any notes that support your revision.

Topic/Key Question	Time needed	Past paper	RAG	Notes/themes across the syllabus
How successful was the Pakistan Movement	4 hours			
1927 to 1939?				
The Simon Commission, 1927-1930				
The Nehru Report, 1928				
Jinnah's 14 Points, 1929; WHY?				
Three Round Table Conferences, 1930-32				
Successful?				
The Communal Award, 1932				
Rahmat Ali and the Pakistan National Movement				
Government of India Act, 1935; importance?				
1937 Elections; significance to Muslim League and				
Congress				
Congress Rule, 1937-1939; popularity?				
Day of Deliverance, 1939				

Revision checklists

The checklists below can be used as a revision checklist: **It doesn't contain all the detailed knowledge you need to know, just an overview**. For more detail see the syllabus and talk to your teacher.

You can use the tick boxes in the checklists to show when you have revised and are happy that you do not need to return to it. Tick the 'R', 'A', and 'G' column to record your progress. The 'R', 'A' and 'G' represent different levels of confidence, as follows:

R = RED: means you are really unsure and lack confidence in that area; you might want to focus your revision here and possibly talk to your teacher for help

A = AMBER: means you are reasonably confident in a topic but need some extra practice

G = GREEN: means you are very confident in a topic

As your revision progresses, you can concentrate on the **RED** and **AMBER** topics, in order to turn them into GREEN topics. You might find it helpful to highlight each topic in red, orange or green to help you prioritise.

You can use the 'Comments' column to:

- add more information about the details for each point
- include a reference to a useful resource
- add learning aids such as rhymes, poems or word play
- highlight areas of difficulty or things that you need to talk to your teacher about.

Use the revision checklists on the next pages to help guide your revision.

Revision Checklists

1. Cultural and historical background to the Pakistan Movement

Key Question	Focus points	What key knowledge you need to know	R	A G	Comments/key dates, events and characters
 How successful were the religious thinkers in 	How important were the religious reforms of Shah Waliullah?	 The religious reforms of Shah Waliullah and his role in the political and religious context of the time 			
spreading Islam in the sub- continent during	What influence did Syed Ahmad Barelvi exert in the revival of	 Syed Ahmad Barelvi and the revival of Islam in the sub- continent 			
the 18 th and 19 th centuries?	Islam? • How influential was	The Jihad movement and the Mujahideen			
	Haji Shariatullah and the Faraizi Movement?	Haji Shariatullah and the Faraizi Movement			
2. What were the causes and	How far was Aurangzeb	Internal Indian reasons for the decline of the Mughal Empire:			
consequences of the decline of the Mughal Empire?	responsible for the decline of the Mughal Empire?	 The impact of Aurangzeb's policies on the stability of the Mughal Empire 			
	How far did Mughal weaknesses from 1707 make decline	The effectiveness of his successors as rulers			
	inevitable?	Problems of controlling the Empire			
	What role did the East India Company play in the decline of the Empire?	The rise of the Maratha and Sikh empires			
	 How successful was British expansion in the sub-continent to 				
	1857?				

Key Question	Focus points	What key knowledge you need to know	R	Α	G	Comments/key dates, events and characters
2. What were		External reasons for the decline of the Mughal Empire:				
the causes and consequences of		- Foreign invasions from Persia and Afghanistan				
the decline of the Mughal Empire?		 The East India Company's involvement in the sub- continent 				
		- British relations with the later Mughal rulers of Delhi				
		- British expansion from the 1750s to the 1850s in the sub-continent				
		- A general overview of the course of, and reasons for, British annexation of the territories which now encompass Pakistan (including the Anglo-Sikh wars and the annexations of Lahore, the Punjab and Peshawar)				
		- The British search for a 'natural' and 'scientific' NW frontier				
		- British policy towards Tribal Territory				

Key Question	Focus points	What key knowledge you need to know	R	Α	G	Comments/key dates, events and characters
 What were the causes and 	What were the long- term causes of the	The immediate and underlying causes of the War				
consequences of the War of	War? • What were the	The attitude of Bahadur Shah Zafar				
Independence 1857–1958?	immediate causes of the War?Why was independence not	 The course of the War, with particular reference to the roles played by the Muslim rulers and populations of what is now Pakistan 				
	achieved?What were	Reasons for failure				
	the immediate consequences of the War?	 An assessment of the short-term impact of the War on Muslims in the sub-continent 				
		 British reaction during and immediately after the War (including the major constitutional, educational and administrative reforms which followed). 				

Key Question	Focus points	What key knowledge you need to know	R	Α	G	Comments/key dates, events and characters
4. How important was the work of Sir Syed Ahmad	 What was his contribution to education, politics and religion? 	 His contribution to the education of Muslims and the revitalisation of their national consciousness: an overview of his main educational works and their importance 				
Khan to the development of the	 How important was his "Two Nation Theory"? 	 An understanding of his social and political theory, and of its origins 				
Pakistan Movement	• What was the Hindu- Urdu Controversy?	The impact of his work on Muslims and the western world				
during the 19th Century?	 How successful was the Aligarh 	His relations with the British and the ulama				
	Movement?	His reasons for the foundation of the Aligarh College				
		 His role in the Indian National Congress and the Muslim League 				
		 The meaning and origin of his "Two Nation Theory" and the Hindi-Urdu controversy 				

Key Question	Focus points	What key knowledge you need to know	R	Α	G	Comments/key dates, events and characters
5. To what extent have Urdu and	 Why did Urdu become the national language? 	 The importance of Urdu and the reasons for its choice as the national language of Pakistan 				
the regional languages contributed	 How successful has the promotion of regional languages 	 The advantages and disadvantages of Urdu as the national language 				
to the cultural development of Pakistan since 1947?	been since 1947?	 The promotion of provisional languages (Balochi, Punjabi, Pushto, Sindhi) 				

2. The emergence of Pakistan 1906-47

Key Question	Focus points	What key knowledge you need to know	R	Α	G	Comments/key dates, events and characters
Key Question 6. How far did the Pakistan Movement develop during the early 20 th century?	 What were the aims and origins of the Muslim League? How successful was British rule and attempts at constitutional reform during the years 	 What key knowledge you need to know The main features of: the Partition of Bengal controversy, 1905-1911 the Simla Deputation, 1906 reasons for the establishment of the Muslim League: its creation in 1906 and its aims 	R	A	G	Comments/key dates, events and characters
	 1909–1919? How and why did relationships between Muslims 	 co-operation of the Muslim League with Congress and reasons for its breakdown 				
	and Hindus change between 1916 and 1927?	 the Morley-Minto reforms, 1909 the impact of the First World War on the sub-continent 				
		 congress and the Lucknow Pact, 1916 the Rowlatt Act, 1918, and the Amritsar Massacre, 1919 				
		 the Montagu-Chelmsford Reforms (The Government of India Act), 1919 				
		the Non-Co-operation Movementthe growth of Communalism				
		growing divisions in the Congress Partythe Delhi Proposals, 1927				

Key Questio		Focus points		What key knowledge you need to know	R	Α	G	Comments/key dates, events and characters
7. How successful v	as •	What were the origins, aims and	•	Reasons for the rise of the Movement				
the Khilafat Movement		main features of the Khilafat Movement?	•	The objectives of the Khilafat Conference, 1918				
in advancing the cause of the Pakistar		Why did the Khilafat Movement fail?	•	The Khilafat Conferences and delegations to England, 1919- 1921, and reasons for failure]
Movement?			•	The causes, course and reasons for failure of the Hijrat Movement]
			•	Gandhi and the Non-Co-operation Movement]
			•	Reasons for the failure of the Khilafat Movement]
			•	The impact of the Khilafat and Hijrat Movements on Muslims in the sub-continent]

Key Question	Focus points	What key knowledge you need to know	R A	G	Comments/key dates, events and characters
8. How successful was	Why did Jinnah produce his 14 Points	The Simon Commission, 1927–1939			
the Pakistan Movement in	of 1929? • How successful were	The Nehru Report, 1928			
the years 1927 –1939?	the three Round Table Conferences of	Jinnah's 14 Points, 1929			
	1930-32?How important was	Allama Iqbal's Allahabad address, 1930			
	the Government of India Act, 1935?	The Round Table Conferences, 1930-1932			
	 Why was Congress Rule (1937–1939) 	• The Communal Award, 1932			
	unpopular with many Muslims?	Rahmat Ali and the Pakistan National Movement, 1933			
		• The Government of India Act, 1935			
		 The 1937 Elections and their significance to the Muslim League and Congress 			
		 Congress rule, 1937–39, its significance to the Pakistan Movement and the 'Day of Deliverance', 1939 			

Key Question	Focus points	What key knowledge you need to know	R A G Comments/key dates, events and characters
 How successful were attempts 	 How successful were the meetings held during World War II 	 The Second World War (1939–1945) in relation to India and the 'Quit India' Movement 	
to find solutions to	to agree the future of the sub-continent?	The Pakistan Resolution, 1940	
the problems facing the sub-continent	• How did the success of the Muslim League in the 1945–1946	The Cripps Mission, 1940The Ghandi-Jinnah talks, 1944	
in the years 1940–1947?	elections lead to changes in British	 The Ghandi-Jinnah talks, 1944 Lord Wavell and the Simla Conference, 1945 	
	attempts to solve the problems of the sub- continent?	 The elections of 1945–1946 in India, reasons for Muslim League success and the consequences thereof 	
		The Cabinet Mission Plan, 1946	
		Direct Action Day, 1946	
		• The June 3 Plan, 1947	
		The Radcliffe Commission and Award, 1947	
		The Indian Independence Act, 1947	

Key Question	Focus points	What key knowledge you need to know	R	Α	G	Comments/key dates, events and characters
10. How important were the contributions of Jinnah, Allama Iqbal and Rahmat Ali to the success of the Pakistan Movement to 1947?	 How important were Jinnah, Allama Iqbal and Rahmat Ali to the Pakistan Movement? 	 Jinnah as an advocate of Hindu-Muslim unity: his role in the Muslim League, the Pakistan Movement and as negotiator with the British his relations with Ghandi, Nehru and the All-India Congress Allama Iqbal: views on Hindu-Muslim future as separate nations and the Allahabad address, 1930 				
		 Rahmat Ali: views on a separate Muslim homeland, his pamphlet 'Now or Never', 1933, and the name 'Pakistan' differences between his views and those of Allama Iqbal 				

3. Nationhood 1947-99

Key Question	Focus points	What key knowledge you need to know	R	Α	G	Comments/key dates, events and characters
11. How successful was the establishment of	What immediate problems faced Pakistan in the	 Outcome of the Radcliffe Award and reactions of the Pakistan and Indian governments to it; impact on Muslims, Hindus and Sikhs 				
an independent nation between 1947 and 1948?	establishment of an independent nation? • How successful	The Canal Water Dispute, its course and resolution				
	were their attempts to solve these	The role of UN mediation				
	problems?How important was	The division of assets between Pakistan and India				
	the role of Jinnah in solving these problems?	 An overview of problems with the Princely States (especially Jammu and Kashmir) 				
		The refugee and accommodation crisis				
		Economic, social and administrative problems				
		The issue of national language				
		 India's reactions to these problems and their on-going significance in later tensions/wars with India 				
		 An assessment of Jinnah's role and achievements as Governor-General 				

Key Question	Focus points	What key knowledge you need to know	R	Α	G	Comments/key dates, events and characters
12. How far did Pakistan	• What were the main achievements of the	Khwaja Nazimuddin				
achieve stability	various ministries in the years 1948–	• Liagquat Ali Khan				
following the death of	1958?What were the	Ghulam Muhammad				
Jinnah?	achievements of the 'Decade of Progress',	Iskander Mirza				
	1958–1969?What attempts were made to establish a	 Muhammad Ayub Khan and the 'Decade of Progress' 				
	new constitution in the years1949–1973?	• Yahya Khan				
		 The origin, reasons and principles of the 1949 Objectives Resolution, reasons for its adoption by the Constituent Assembly and details of its Islamic provisions 				
		 Later constitutional changes (including the reasons for and the principles on which they were based), with particular reference to Islamic provisions in the 1956, 1962 and 1973 Constitutions 				

Key Question	Focus points	What key knowledge you need to know	R	Α	G	Comments/key dates, events and characters
13. Why did East Pakistan seek	 Why did East Pakistan seek 	 Tensions between East and West Pakistan from 1947 (including earlier problems over the Partition of Bengal) 				
and then	independence from					
form the independent	West Pakistan?What roles did	The rise of the Awami League				
state of Bangladesh?	Sheikh Mujib-ur- Rahman and the	Sheikh Mujib and Zulfikar Ali Bhutto				
	Awami League play in the independence movement?	The main features of Sheikh Mujib's Six Points, reasons for their rejection				
	 How did Bangladesh achieve independence in 	Outline of the subsequent war, including the role of India				
	1971?					

Key Question	Focus poir	nts	What key knowledge you need to know	R	Α	G	Comments/key dates, events and characters
14. How successful was Pakistan in the	 How success were the poli Zulfikar Ali B 1971–1977? 	icies of	Zulfikar Ali Bhutto: controlling the army 				
twenty years following the	 Why was Bhu executed in 1 		the Simla Agreement, 1972			\Box	
'Decade of Progress'?	How success the policies o		a new constitution. 1973				
	Why was he	Haq, 1977–1988?	 industrial, agricultural, education, health, social and administrative reforms 				
			his overthrow and execution.				
			Zia-ul-Haq:				
			the Islamisation programme				
			 overview of the constitutional and Islamic legal position of women and ethnic and religious minorities 				
			 law and government, elections and issues of martial law and the Eighth Amendment 				
			problems facing Zia, his assassination				
			the Soviet invasion of Afghanistan, 1979				

Key Question	Focus points	What key knowledge you need to know	R	Α	G	Comments/key dates, events and characters
Key Question 15. How effective Were Pakistan's government in the final decade of the 20th century?	 Focus points How successful were the policies of Benazir Bhutto, 1988-90, 1993–96? How successful were the policies of Nawaz Sharif, 1990–1993, 1997–1999? Why did General Musharraf take power in 1999? 	Bhutto, 1988-90:	R		G	Comments/key dates, events and characters
		 problems in Kashmir her dismissal 				

Key Question	Focus points	What key knowledge you need to know	R	Α	G	Comments/key dates, events and characters
15. How effective		Bhutto, 1993–1996:				
were Pakistan's		Kashmir tensions				
government in the final decade of the		 opposition demonstrations and prosecution of opposition members 				
20 th century?		terrorism/bombings				
		banking scandal				
		unemployment/inflation				
		IMF concerns following devaluation of the Pakistan rupee				
		balance of payments problems				
		unrest in the army				
		dismissal of the Chief Minister of Punjab				
		Bhutto's dismissal				

Key Question	Focus points	What key knowledge you need to know	R	Α	G	Comments/key dates, events and characters
15. How effective		Sharif:				
were Pakistan's		 growth of crime and use of drugs 				
government in the final		privatisation policy encouraged profiteering				
decade of the 20 th century?		BCCI criticised for corruption				
		failure of Co-operative Societies in Punjab				
		 loss of US aid following Pakistan's criticisms during the Gulf War 				
		clashes in Kashmir				
		overthrow of Sharif and imposition of military rule.				

Key Question	Focus points	What key knowledge you need to know	R	Α	G	Comments/key dates, events and characters
16. How	How has Pakistan	Pakistan – a nuclear power:				
important has Pakistan's	developed as a nuclear power?	nuclear weapons programme, established 1972				
role been in world affairs	 How successful has Pakistan been in 	Indian nuclear test, 1974				
since 1947?	its relations with Bangladesh, India,	nuclear testing race with India				
	Afghanistan, Iran, China, the USSR/	Pakistan nuclear tests, 1987				
	Russia, USA, UK and the Commonwealth and the United	US concerns				
	Nations?	Pakistan nuclear tests, 1998				
		 refusals to sign the Nuclear Non-Proliferation Treaty 				
		Relations with Bangladesh:				
		 relations from 1971, residual problems from secession, e.g. repatriation and indemnity 				
		Relations with India:				
		 problems and tensions from 1947 (including Jammu and Kashmir, the creation of Bangladesh, nuclear weapons, issues of trade) 				
		attempts to develop more friendly relations				

Key Question 16	Focus points	What key knowledge you need to know	R	Α	G	Comments/key dates, events and characters
16. How		Relations with Afghanistan:				
important has Pakistan's		issues related to Pakhtoonistan and Tribal Territory				
role been in world affairs		Daud Khan, the Pakhtoonistan issue and Zulfikar Ali Bhutto				
since 1947?		• the Soviet invasion and its impact on Pakistan's foreign policy in respect of the Soviet Union, the USA and Afghanistan				
		 the post-Soviet legacy affecting Pakistan (especially refugees, drugs, arms, smuggling, terrorism) 				
		Relations with Iran:				
		relations prior to and after Iran's Islamic Revolution, 1979				
		trade, political and religious links				
		 impact of the Islamic Revolution on Pakistan's bilateral relations 				
		 Iran's role in the Regional Cooperation for Development (RCD) 				

Key Question 16	Focus points	What key knowledge you need to know	R	Α	G	Comments/key dates, events and characters
16. How		Relations with China:				
important has Pakistan's		trade and bilateral relations				
role been in world affairs since 1947?		China's relations with India as compared to those with Pakistan				
		the Karakoram Highway project				
		 Pakistan's policy towards Muslim minorities in China and its impact on relations with Beijing 				
		Relations with USSR/Russia:				
		relations with the USSR and its Central Asian republics				
		 impact of the Soviet invasion of Afghanistan on Pakistan's policy in respect of Afghanistan and the USA 				
		the development of closer ties with Russia post-1991				
		Nawaz Sharif's visit to Moscow, 1999				

Key Question 16	Focus points	What key knowledge you need to know	R	Α	G	Comments/key dates, events and characters
16. How		Relations with USA, the UK and the Commonwealth:				
important has Pakistan's		 relations with the USA and the UK from 1947 in relation to the Central Eastern Treaty Organisation (CENTO)/Southeast 				
role been in world affairs since 1947?		Asia Treaty Organisation (SEATO) and reasons why Pakistan left/later rejoined these organisations				
		 the issue of non-alignment in relation to the West and the Muslim world, particularly Organisation of Islamic Conference (OIC) 				
		Pakistan's relationship with the Commonwealth				
		 the impact of the execution of Zulfikar Ali Bhutto and the Soviet invasion of Afghanistan on relations with the USA, the UK and the Commonwealth 				
		Relations with the United Nations (UN):				
		Pakistan's place in the UN				
		 UN involvement with, and declarations on, Jammu and Kashmir, the Canal Water Dispute, the Indo–Pakistan Wars, war with Bangladesh 				
		 evaluation of the UN's role as a peace-maker and mediator in these issues 				
		 overview of the function of United Nations Children's Fund (UNICEF), United National Educational, Scientific and Cultural Organisation (UNESCO), World Health Organisation (WHO), World Food Programme (WFP) and the part these agencies have played in the development of Pakistan. 				

Cambridge Assessment International Education 1 Hills Road, Cambridge, CB1 2EU, United Kingdom t: +44 1223 553554 f: +44 1223 553558 e: info@cambridgeinternational.org www.cambridgeinternational.org

Copyright © UCLES September 2017